

Quarterly Operating Supplement March 31, 2022

# **Table of Contents**

Cautionary Statement Regarding Forward Looking Statements	3
Company Profile	4
Statutory Statements of Assets, Liabilities and Capital and Surplus	5
Statutory Statement of Operations	6
Adjusted Statutory Operating Income	6
Statutory Comprehensive Income	6
Claims Paying Resources	7
Leverage Statistics and Rating Distribution of Gross Par Outstanding	8
Business Production	9
Gross Par Outstanding by Sector	10
Gross Par Outstanding by State	11
Contractual Amortization of Gross Par Outstanding	12
Top 50 U.S. Public Finance Exposures	13
Build America Mutual Assurance Fixed Income Investment Portfolio	14
HG Re Ltd. Collateral Trusts Fixed Income Investment Portfolio	15
Glossary	16

### CAUTIONARY STATEMENT REGARDING FORWARD LOOKING STATEMENTS

The information contained in this report may contain "forward looking statements" within the meaning of Section 27A of the Securities Act of 1933 and Section 21E of the Securities Exchange Act of 1934. All statements, other than statements of historical facts, included or referenced in this report which address activities, events or developments which Build America Mutual Assurance Company ("Build America" or the "Company") expects or anticipates will or may occur in the future are forward-looking statements. The words "will," "believe," "intend," "expect," "anticipate," "project," "estimate," "predict" and similar expressions are also intended to identify forward looking statements. These forward looking statements include, among others, statements with respect to Build America's:

- changes in U.S. statutory basis surplus or claims paying resources;
- business strategy;
- financial and operating targets or plans;
- incurred losses and the adequacy of its loss and loss adjustment expense reserves and related reinsurance;
- projections of revenues, income (or loss), earnings (or loss), dividends, market share or other financial forecasts:
- expansion and growth of its business and operations; and
- future capital expenditures.

These statements are based on certain assumptions and analyses made by Build America in light of its experience and perception of historical trends, current conditions and expected future developments, as well as other factors believed to be appropriate in the circumstances. However, whether actual results and developments will conform with its expectations and predictions is subject to a number of risks and uncertainties that could cause actual results to differ materially from expectations, including:

- claims arising from catastrophic events, such as hurricanes, earthquakes, floods or terrorist attacks;
- the continued availability of capital and financing;
- general economic, market or business conditions;
- business opportunities (or lack thereof) that may be presented to it and pursued;
- competitive forces, including the conduct of other property and casualty insurers and reinsurers;
- changes in domestic or foreign laws or regulations, or their interpretation, applicable to Build America, its competitors or its clients;
- an economic downturn or other economic conditions adversely affecting its financial position, including the impact of the COVID-19 pandemic;
- recorded loss reserves subsequently proving to have been inadequate;
- actions taken by ratings agencies from time to time, such as financial strength or credit ratings downgrades or placing ratings on negative watch; and
- other factors, most of which are beyond Build America's control.

Consequently, all of the forward looking statements made in this report are qualified by these cautionary statements, and there can be no assurance that the actual results or developments anticipated by Build America will be realized or, even if substantially realized, that they will have the expected consequences to, or effects on Build America or its business or operations. Build America assumes no obligation to update publicly any such forward looking statements, whether as a result of new information, future events or otherwise.

Quarterly Operating Supplement March 31, 2022

### **Company Profile**

Build America Mutual Assurance Company ("Build America" or the "Company") is a New York domiciled mutual financial guaranty insurance company. The Company was capitalized on July 17, 2012 and received its license to write financial guaranty insurance from the New York State Department of Financial Services and commenced operations on July 20, 2012. Build America is also licensed in the District of Columbia and the remaining 49 states. Build America's financial strength and counterparty credit ratings of 'AA/Stable Outlook', from Standard & Poor's Ratings Services, were reaffirmed on June 25, 2021. Build America is not licensed to write financial guaranty insurance in Puerto Rico or any other territory or possession of the United States and it has no exposure to debt issued in Puerto Rico or any other territory or possession of the United States.

The first mutual bond insurance company, Build America is owned by and operated for the benefit of the cities, states and other municipal agencies—the municipal issuers—that use the Company's 'AA/ Stable Outlook' rated financial guaranty to lower their cost of funding in the U.S. municipal market.

Build America benefits from both first loss and excess of loss reinsurance protection provided by HG Re, Ltd. ("HG Re"), The first loss reinsurance protection is provided via a reinsurance treaty (the "First Loss Reinsurance Treaty"), whereby HG Re assumes losses in an amount up to 15% of the par outstanding for each insurance policy. The excess of loss reinsurance treaty (the "Excess of Loss Reinsurance Treaty") provides last dollar protection for exposures on municipal bonds insured by the Company in excess of regulatory single issuer limits, subject to an aggregate limit equal to \$75,000,000. HG Re's obligations under the reinsurance treaties are secured by, and limited to the value of the assets held in HG Re Collateral Trusts, which include a beneficial interest in the Company's Series 2018 Surplus Notes as well as other high quality assets, which are pledged for the benefit of Build America.

In addition to the reinsurance protection provided by HG Re, BAM is also party to collateralized excess of loss reinsurance provided by Fidus Re, Ltd. ("Fidus"), a Bermuda based special purpose insurer formed in 2018 solely to provide reinsurance protection to BAM. Fidus was initially capitalized via the issuance of \$100,000,000 of insurance linked securities. The Fidus 2018-1 reinsurance agreement provides reinsurance for 90% of aggregate losses exceeding \$165,000,000 on a portion of BAM's financial guarantee portfolio up to a total reimbursement of \$100,000,000. In February 2021, BAM executed the Fidus 2021-1 collateralized excess of loss reinsurance transaction with Fidus via the issuance of \$150,000,000 of insurance linked securities. The Fidus 2021-1 reinsurance agreement provides reinsurance for 90% of aggregate losses exceeding \$135,000,000 on a portion of BAM's financial guarantee portfolio up to a total reimbursement of \$150,000,000.

The Company became a member of the Federal Home Loan Bank of New York on June 13, 2019.

Quarterly Operating Supplement March 31, 2022

# Statutory Statements of Assets, Liabilities and Capital and Surplus

(in millions)		As of As of March 31, 2022 December 3		
ADMITTED ASSETS				
Bonds	\$	448.8	\$	456.3
Common Stock	•	0.1		0.1
Cash, Cash Equivalents and Short-term Investments		13.5		21.0
Total Cash and Invested Assets	\$	462.4	\$	477.4
Investment Income Due and Accrued		2.9		2.9
Other Assets		1.5		1.2
Total Admitted Assets	\$	466.8	\$	481.5
LIABILITIES				
Unearned Premiums	\$	49.8	\$	49.5
Contingency Reserve	•	105.7	·	101.8
Payable for Securities Purchased		_		4.0
Accounts Payable and Accrued Expenses		16.6		28.1
Total Liabilities	\$	172.1	\$	183.4
CAPITAL AND SURPLUS				
Surplus Notes	\$	364.6	\$	364.6
Member Surplus Contributions	Ψ	403.2	Ψ	390.9
Unassigned Funds - Deficit		(473.1)		( 457.4)
Total Capital and Surplus	\$	294.7	\$	298.1
Total Liabilities, Capital and Surplus	\$	466.8	\$	481.5

**Quarterly Operating Supplement** March 31, 2022

### **Statutory Statement of Operations**

(in millions)	 onths Ended h 31, 2022	onths Ended h 31 2021
Gross Risk Premiums Written	\$ 9.4	\$ 12.5
Ceded Risk Premiums Written	 ( 8.1)	 (10.7)
Net Risk Premiums Written	\$ 1.3	\$ 1.8
Premiums Earned, Net	\$ 1.0	\$ 0.7
Underwriting Deductions:		
Operating Expenses	\$ 15.5	\$ 14.4
Excise & Premium Taxes	0.4	0.3
Ceding Commission Income	(2.4)	( 2.8)
Total Underwriting Expenses	\$ 13.5	\$ 11.9
Net Underwriting Gain (Loss)	\$ (12.5)	\$ (11.2)
Net Investment Income (Expense)	0.6	( 0.5)
Net Realized Capital Gains	 	_
Net Investment Gain (Loss)	\$ 0.6	\$ ( 0.5)
Net Loss Before Federal Income Tax Expense	\$ (11.9)	\$ (11.7)
Federal Income Tax Expense Incurred	 - (11.0)	 - (11 =
Net (Loss)	\$ (11.9)	\$ (11.7)

### Adjusted Statutory Operating Income (1)

(in millions)	Three Months Ended March 31, 2022		Three Months Ended March 31 2021	
Net (Loss)	\$	(11.9)	\$	(11.7)
Surplus Note Interest Expense		-		-
Member Surplus Contributions Collected		12.3		13.8
Adjusted Statutory Operating Income (1)	\$	0.4	\$	2.1

## Statutory Comprehensive Income (2)

(in millions)	Three Months Ended March 31, 2022		Nonths Ended ch 31 2021
Net (Loss)	\$ (11.9)	\$	(11.7)
Member Surplus Contributions Collected	 12.3		13.8
Statutory Comprehensive Income (2)	\$ 0.4	\$	2.1

<sup>(1)</sup> In addition to reporting Build America's financial results in accordance with the U.S. Statutory basis of accounting ("Statutory"), the Company reports Adjusted Statutory Operating Income, a non-Statutory financial measure. A non-Statutory financial measure of financial performance or financial position that excludes (or includes) amounts that are included in (or excluded from) the most directly comparable measure calculated and presented in accordance with the U.S. Statutory basis of accounting. We are presenting this non-Statutory financial measure because it provides greater transparency and enhanced visibility into the underlying divers of our business. Adjusted Statutory Operating Income is not a substitute for Build America's U.S. Statutory basis of accounting, should not be viewed in isolation and may differ from similar reporting provided by other companies, which may define non-Statutory financial measures differently.

(2) In addition to reporting Build America's financial results in accordance with the U.S. Statutory basis of accounting ("Statutory"), the Company reports Statutory Comprehensive Income, a non-Statutory financial measure. A non-Statutory financial measure of financial performance or financial position that excludes (or includes) amounts that are included in (or excluded from) the most directly comparable measure calculated and presented in accordance with the U.S. Statutory basis of accounting. We are presenting this non-Statutory financial measure because it provides greater transparency and enhanced visibility into the underlying drivers of our business. Statutory Comprehensive Income is not a substitute for Build America's U.S. Statutory basis of accounting, should not be viewed in isolation and may differ from similar reporting provided by other companies, which may define non-Statutory financial measures differently.

Quarterly Operating Supplement March 31, 2022

### **Claims Paying Resources**

(in millions)	As of March 31, 2022	Decen	As of nber 31, 2021
Member Surplus Contributions	\$ 403.2	\$	390.9
Surplus Notes	364.6		364.6
Unassigned Funds (1)	(473.1)		(457.4)
Policyholder's Surplus	\$ 294.7	\$	298.1
Contingency Reserve	105.7		101.8
Qualified Statutory Capital	\$ 400.4	\$	399.9
HG Re, Ltd. Collateral Trusts (2)	486.7		478.9
Fidus Re, Ltd. Collateral Trusts	250.0		250.0
Total Hard Capital	\$ 1,137.1	\$	1,128.8
Unearned Premiums, Net of Reinsurance	49.8		49.5
Loss and Loss Adjustment Expense Reserves Present Value of Installment Gross Risk	-		-
Premiums and Member Surplus Contributions (3)	13.8		13.8
Claims Paying Resources	\$ 1,200.7	\$	1,192.1

# **Rollforward of Claims Paying Resources**

	 ree Months Ended rch 31, 2022	 Year Ended 1ber 31, 2021
Claims Paying Resources, Beginning of Year	\$ 1,192.1	\$ 987.3
Statutory Basis Net Loss	(11.9)	(49.3)
Member Surplus Contribution	12.3	62.2
Payments of Surplus Notes Principal	-	(23.6)
Increase in HG Re Collateral Trusts	7.8	61.9
Increase in Fidus Re, Ltd. Collateral Trusts	-	150.0
Increase in Unearned Premium Reserve, Net		
of Reinsurance	0.3	4.3
Other	 0.1	( 0.7)
Claims Paying Resources, End of Period	\$ 1,200.7	\$ 1,192.1

<sup>(1)</sup> Represents the sum of inception to date Statutory Net (Loss) and direct charges relating to contributions to the Contingency Reserve and for the non-admission of certain assets.

(2) See details of investments held in the HG Re, Ltd. Collateral Trusts on page 15.

(3) Represents the present value of future installment Gross Risk Premiums and Member Surplus Contributions, discounted at a risk-free rate.

Quarterly Operating Supplement March 31, 2022

### Leverage Statistics and Rating Distribution of Gross Par Outstanding (1)

(in millions)		As of arch 31, 2022	Dece	As of mber 31, 2021
Gross Par Outstanding				
Investment Grade (1)	\$	89,340.1	\$	87,030.8
Below Investment Grade ("BIG") (1)		-		-
Total Gross Par Outstanding	\$	89,340.1	\$	87,030.8
Gross Par Outstanding Leverage Statistics				
Total Gross Par Outstanding ÷ Total Hard Capital BIG Gross Par Outstanding ÷ Total Hard Capital		78.6x		77.1x
Total Gross Par Outstanding ÷ Claims Paying Resources BIG Gross Par Outstanding ÷ Claims Paying Resources		<b>74.4</b> x		73.0x
Gross Total Debt Service ("TDS") Outstanding				
Investment Grade(1)	\$	129,934.4	\$	126,885.9
Below Investment Grade ("BIG") (1)		_		_
Total Gross TDS Outstanding	\$	129,934.4	\$	126,885.9
Gross TDS Outstanding Leverage Statistics				
Total Gross TDS Outstanding ÷ Total Hard Capital		114.3x		112.4x
BIG Gross TDS Outstanding ÷ Total Hard Capital		0.0x		0.0x
Total Gross TDS Outstanding ÷ Claims Paying Resources		108.2x		106.4x
BIG Gross TDS Outstanding ÷ Claims Paying Resources		0.0x		0.0x
Weighted Average Rating		Α		Α

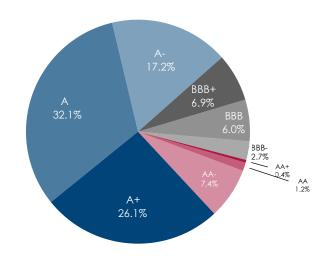
### Rating Distribution of Gross Par Outstanding(1)

As of March 31, 2022

# A17.1% BBB+ 6.7% BBB5.9% BBB2.7% AA+ 0.4% AA7.6% AA 1.2%

### Rating Distribution of Gross Par Outstanding(1)

As of December 31, 2021



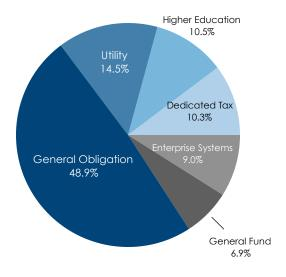
<sup>(1)</sup> Based on internal Build America ratings, which are provided in this Operating Supplement solely to indicate the underlying credit quality of guaranteed obligations, without the benefit of financial guaranty insurance, based on the view of the Company. Build America credit ratings are subject to revision at any time and do not constitute investment advice.

Quarterly Operating Supplement March 31, 2022

### **Business Production**

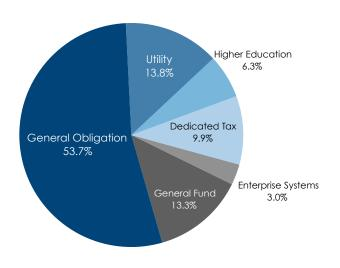
(in millions)	For the Three Months Ended March 31, 2022		For the Three Months Ended March 31, 2021(1)	
Gross Par Insured				_
General Obligation	\$	1,689.3	\$	1,891.3
Utility		500.0		487.3
Higher Education		362.1		222.9
Dedicated Tax		354.9		349.1
Enterprise Systems		309.9		105.3
General Fund		238.0		468.7
Total Gross Par Insured	\$	3,454.2	\$	3,524.6
Gross Risk Premiums Written and Member Surplus Contributions Collected Gross Risk Premiums Written	\$	9.4	¢	12.5
Member Surplus Contributions Collected	φ	12.3	\$	13.8
Total Gross Risk Premiums and Member		12.3		13.0
Surplus Contributions Collected	\$	21.7	\$	26.3

# **Gross Par Insured**For the Three Months Ended March 31, 2022



### Gross Par Insured

For the Three Months Ended March 31, 2021 (1)

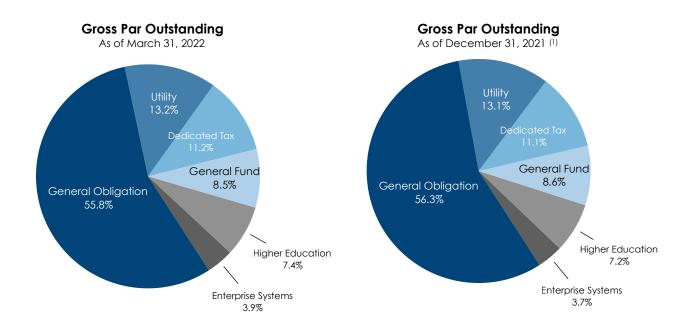


<sup>(1)</sup> Certain prior year amounts may have been reclassified for consistency with current year presentations.

Quarterly Operating Supplement March 31, 2022

# **Gross Par Outstanding by Sector**

(in millions)	As of March 31, 2022		As of December 31, 2021 <sup>(1)</sup>	
U.S. Public Finance				
General Obligation	\$	49,855.2	\$	48,957.9
Utility		11,832.7		11,432.2
Dedicated Tax		9,968.6		9,672.8
General Fund		7,558.3		7,476.9
Higher Education		6,606.7		6,262.5
Enterprise Systems		3,518.6		3,228.5
Total Gross Par Outstanding	\$	89,340.1	\$	87,030.8



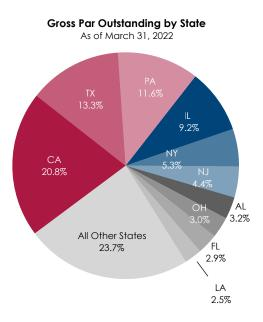
10

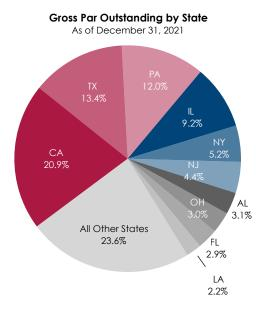
<sup>(1)</sup> Certain prior year amounts may have been reclassified for consistency with current year presentations

Quarterly Operating Supplement March 31, 2022

# **Gross Par Outstanding by State**

(in millions)	As of March 31, 2022	% of Total	As of December 31, 2021	% of Total
California	\$ 18,575.9	20.8%	\$ 18,223.3	21.5%
Texas	11,889.6	13.3%	11,674.1	13.0%
Pennsylvania	10,406.4	11.6%	10,402.6	12.3%
Illinois	8,228.8	9.2%	7,974.8	9.3%
New York	4,779.4	5.3%	4,510.5	5.5%
New Jersey	3,941.2	4.4%	3,871.8	4.7%
Alabama	2,824.8	3.2%	2,711.9	3.1%
Ohio	2,683.7	3.0%	2,646.2	2.8%
Florida	2,602.0	2.9%	2,560.0	2.4%
Louisiana	2,225.8	2.5%	1,889.8	2.0%
Michigan	1,935.3	2.2%	1,879.8	2.1%
Indiana	1,768.0	2.0%	1,727.8	1.7%
Kansas	1,687.1	1.9%	1,591.9	1.6%
Arizona	1,666.0	1.9%	1,646.6	2.0%
Connecticut	1,621.6	1.8%	1,600.0	2.0%
Colorado	1,338.6	1.5%	1,312.3	1.4%
Arkansas	1,270.9	1.4%	1,225.7	1.5%
lowa	1,153.2	1.3%	1,134.1	1.3%
Wisconsin	937.4	1.0%	933.1	1.0%
Kentucky	922.2	1.0%	916.1	0.9%
Oregon	673.3	0.8%	611.9	0.7%
Mississippi	668.9	0.7%	681.8	0.9%
Nevada	663.4	0.7%	654.3	0.7%
South Carolina	570.4	0.6%	549.8	0.7%
Missouri	540.6	0.6%	478.6	0.5%
Washington	395.7	0.4%	379.7	0.5%
Tennessee	385.8	0.4%	380.6	0.5%
West Virginia	366.3	0.4%	338.4	0.3%
Utah	359.1	0.4%	356.4	0.4%
Massachusetts	343.0	0.4%	345.4	0.4%
Georgia	318.7	0.4%	319.4	0.3%
New Mexico	243.4	0.4%	243.4	0.3%
Oklahoma	243.1	0.3%	241.0	0.3%
Rhode Island	193.7	0.2%	193.7	0.1%
Maryland	175.1	0.2%	175.1	0.1%
North Carolina	159.3	0.2%	159.7	0.2%
North Dakota	107.7	0.2%	107.7	0.2%
Idaho	102.9	0.2%	64.9	0.2%
Montana	100.5	0.1%	80.1	0.0%
Minnesota	80.0	0.1%	83.6	0.1%
South Dakota	47.1	0.1%	28.5	0.1%
Delaware	35.4	0.0%	18.2	0.0%
Maine	25.2	0.1%	24.7	0.1%
Vermont	22.9	0.1%	22.9	0.1%
Hawaii	22.1	0.0%	22.1	0.0%
Virginia	13.7	0.0%	13.7	0.0%
Nebraska	12.5	0.0%	10.0	0.0%
District of Columbia	7.1	0.0%	7.5	0.0%
Wyoming	5.3	0.0%	5.3	0.0%
Total Gross				
Par Outstanding	\$ 89,340.1	100%	\$ 87,030.8	100%





Quarterly Operating Supplement March 31, 2022

# Contractual Amortization of Gross Par Outstanding (1)

(in millions)	Contractual Par Amortization		Ending Gros	s Par Outstanding
As of March 31, 2022			\$	89,340.1
Apr. 1, 2022 to Dec. 31, 2022	\$	2,977.0		86,363.1
Year 2023		3,922.6		82,440.4
Year 2024		4,111.9		78,328.5
Year 2025		4,331.8		73,996.7
Year 2026		4,217.7		69,779
Subtotal	\$	19,561.1		
2027-2031		22,090.5		47,688.4
2032-2036		19,283.0		28,405.5
2037-2041		14,561.4		13,844.0
2042-2046		8,196.3		5,647.7
2047-2051		4,091.0		1,556.8
2052-2056		1,129.6		427.2
2057-2061		427.2		-
Total	\$	89,340.1		

<sup>(1)</sup> Depicts contractual amortization of existing guaranteed portfolio (principal only) and assumes no unscheduled, advance refundings.

**Quarterly Operating Supplement** March 31, 2022

### Top 50 U.S. Public Finance Exposures

Colligor	(in millions)	As of March 31, 2022				
Chicago, City of, IL (Cook County), Soles fax - Local   Maribons, State of Soles   Martinopillian Incressportation Authority (MIA), NY, Mass Transit - Farebox   888   803   359.9   0.4%   Metropolitian Incressportation Authority (MIA), NY, Mass Transit - Farebox   888   803   344.6   0.4%   Metropolitian Incressportation Authority (MIA), NY, Mass Transit - Farebox   888   403   340.8   0.4%   Suffax County, NY (Suffax County)   A   8002   323.8   0.4%   Oregon State University, OR, Public Higher Education - Gross Revenue   NR   403   320.7   0.4%   Minicipal Authority of Westmareland County, PA (Westmareland County) Water   A   NR   8003   330.7   0.4%   Minicipal Authority of Westmareland County, PA (Westmareland County) Water   A   NR   318.6   0.4%   Redigeport, City of, CI Fairfielde County)   A   8001   308.5   0.3%   Rouge Just Park (County)   A   8001   308.5   0.4%   Redigeport, City of, CI Fairfielde County)   A   8001   308.5   0.4%   Redigeport, City of, CI Fairfielde County)   A   8001   308.5   0.4%   Redigeport, City of, CI Fairfielde County)   A   8001   308.5   0.4%   Redigeport, City of, CI Fairfielde County)   A   8001   308.5   0.4%   Redigeport, City of, CI Fairfielde County)   A   8001   308.5   0.4%   Redigeport, City of, City of County)   A   8001   308.5   0.4%   Redigeport, City of, City of County)   A   8001   308.5   0.3%   Reverse   Connecticut, Sint of   8000   8	Obligor		,		Gross Par	
Milhoris Jolate of Methopolitan framportorion Authority (MTA), NY, Mass Transit - Farebox   888   8002   3349, 3   3446   0.455	Clark County SD, NV (Clark County)	A+	A1	\$ 387.4	0.4%	
Methopolition Indepsortation Authority, MAIA, NY, Mass Transit - Farebox   A	Chicago, City of, IL (Cook County), Sales Tax - Local	AA-	NR	376.5	0.4%	
Pennsykania Tumpike Commission, PA, Toll Roads	Illinois, State of	BBB	Baa2	369.9	0.4%	
Sufface Country, NY, Sufface Country	Metropolitan Transportation Authority (MTA), NY, Mass Transit - Farebox	BBB+	A3	344.6	0.4%	
Pennsykaria, Commonwealth of Cores Revenue   NR	Pennsylvania Turnpike Commission, PA, Toll Roads	Α	A3	340.8	0.4%	
Oregon State University, DR, Public Higher Education - Gross Revenue         NR         Ad3         320.7         0.4%           Municioal Authority of Westmoreland County, PA (Westmoreland County) Water         A+         NR         318.6         0.4%           Municioal Authority of Westmoreland County), PA (Westmoreland County)         A         BBB         302         308.5         0.3%           Ocidiand LSD, CA (Jalameda County)         A         BBB         A         A1         304.1         0.3%           Konasa, State Of         A+         AA         A3         301.2         0.3%           New Jersey Transportation Trust Fund Authority, System & Program Bonds, NJ, Gas Tax - State         BBB         A3         301.2         0.3%           ChiF-Davis II, LLI, C Orchard Park Student Housing Project, CA (Yolo County), P3 Student Housing         NR         Baad         277.4         0.3%           Revenue         A         A0         320.2         0.3%         282.2         0.3%           New Jersey Turniputo, NJ (Steber Journal)         AB         A0         277.4         0.3%         282.2         0.3%         282.2         0.3%         282.2         0.3%         282.2         0.3%         282.2         0.3%         282.2         0.3%         282.2         0.3%         28	Suffolk County, NY (Suffolk County)	A-	Baa2	323.8	0.4%	
Billinois (Stotle of) Build Illinois Bonds (Soles fax Revenue Bonds)	Pennsylvania, Commonwealth of	A+	A1	322.5	0.4%	
Municipal Authority of Westmoreland County, PA (Westmoreland County) Water   A+ NR   318.6   0.4%   Bridgeport, City, Ct. (Tierinfeld County)   A- A   A1   304.1   0.3%   Costianal USD, C. A (Alameda County)   A- A   A1   304.1   0.3%   New Jersey Transportation Trust Fund Authority, System & Program Bonds, NJ. Gas Tax - State   888   A3   301.2   0.3%   Connecicut, State of   A- A   A03   280.2   0.3%   New Jersey, State Of   A- A   A03   280.2   0.3%   New Jersey, State Of   A- A   A03   280.2   0.3%   Compten USD, CA (Los Angeles County)   Public Higher Education - Gross Revenue   NR   A03   280.1   0.3%   New Jersey Turnpike, HU (State-Wide), Toll Roads   A- A   A2   27.6   0.3%   New Jersey Turnpike, HU (State-Wide), Toll Roads   A- A   A2   27.6   0.3%   New Jersey Turnpike, HU (State-Wide), Toll Roads   A- A   A2   27.6   0.3%   New Jersey Turnpike, HU (State-Wide), Toll Roads   A- A   A2   27.6   0.3%   New Jersey Turnpike, HU (State-Wide), Toll Roads   A- A   A2   27.6   0.3%   New Jersey Turnpike, HU (State-Wide), Toll Roads   A- A   A2   27.6   0.3%   New Jersey Turnpike, HU (State-Wide), Toll Roads   A- A   A2   27.6   0.3%   New Jersey Turnpike, HU (State-Wide), Toll Roads   A- A   A2   27.6   0.3%   New Jersey Turnpike, HU (State-Wide), Toll Roads   A- A   A   A   A   A   A   A   A   A	Oregon State University, OR, Public Higher Education - Gross Revenue	NR	Aa3	320.7	0.4%	
Bidgeport, Cily of, CT (Fairfield County)         A         Boal         308.5         0.3%           Colaland USD, CA (Alameda County)         A         AI         304.1         0.3%           Korross, Stole Of         A         A         A03         301.2         0.3%           New Jersey Iransportation Trust Fund Authority, System & Program Bonds, NJ, Gas Tax - State         888         A3         301.2         0.3%           Connecticut, State of         A         Ao3         3801.2         0.3%           CIF-Drovie II, LLC Orchard Park Student Housing Project. CA (Yolo County), P3 Student Housing         NR         Bood         277.4         0.3%           Cerebrow III, LLC Orchard Park Student Housing Project. CA (Yolo County), P3 Student Housing         RR         Bood         277.4         0.3%           New Jensey, Strate of         A         Ao3         282.1         0.3%           New Jensey, Strate of         A         Ao3         285.1         0.3%           Eastern Michigan University, MI (Lopeer County), Public Higher Education - Gross Revenue         NR         A         A         225.2         0.3%           Chicago, Cily of, I. (Cook County)         Repair Machine, Machin	Illinois (State of) Build Illinois Bonds (Sales Tax Revenue Bonds)	BBB+	Baa2	318.7	0.4%	
Oxidiand USD, CA (Alameda County)         A-         AI         304.1         0.3%           Kanzas, State Off         A+         Ao3         301.2         0.3%           Kanzas, State Off         A+         Ao3         301.2         0.3%           New Jersey Transportation Trust Fund Authority, System & Program Bonds, NJ, Gas Tax - State         888         A3         301.2         0.3%           Certification, State Off         Book State Off         Book State Off         Book State Off         30.7%         30.7%           New Jersey, State Of         Book State Off         A Ad3         227.4         0.3%         227.4         0.3%           New Jersey, State Of         Book State Off         A Ad3         258.1         0.3%         258.1         0.3%           New Jersey, Tumpike, NJ (Isate-Wide), Ioli Roads         AA         A A         A2         229.6         0.3%           Chicago, Ciry Of, I. (Cook County)         BBB BBB         A3         258.1         0.3%           Northeral Illiacio Linkersity, L. (Edoc County)         BBB+ BBI         A3         225.1         0.3%           Northeral Illiacio Linkersity         L. (Edoc County)         AA         A1         225.1         0.3%           Variety Circle Linkersity         AB	Municipal Authority of Westmoreland County, PA (Westmoreland County) Water	A+	NR	318.6	0.4%	
Ocidinal USD, CA (Alameda Counly)         A-         AI         304.1         308.1         308.8           Kanasa, Sitale of Increasing Transportation Trust Fund Authority, System & Program Bonds, NJ, Gas Tax - State         888         A3         301.2         0.3%           Chil-Drovil II, LLLC. – Orchard Park Student Housing Project, CA (Yolo County), P3 Student Housing         NR         Boo3         277.4         0.3%           CHF-Drovil II, LLLC. – Orchard Park Student Housing Project, CA (Yolo County), P3 Student Housing         NR         Boo3         277.4         0.3%           Rev Lersey, State Of         BBB         A3         222.4         0.3%           Rev Lersey Longike, NJ (State Wide), Toll Roads         A8         A3         225.8         1.3%           New Jersey Longike, NJ (State-Wide), Toll Roads         A8         A3         258.1         0.3%           Chicago, City Of, II. (Cook County)         BBB+         Ba1         252.6         0.3%           Northeral Rinois Linkersky, II. (Electropian, PA. General Revenue         NR         A3         258.1         0.3%           Northeral Rinois Linkersky, Electropian, Linkersky, E	Bridgeport, City of, CT (Fairfield County)	Α	Baa1	308.5	0.3%	
Kansas, Stole Of         A+         Ad3         301.2         0.3%           New Jersey Transportation Tust Fund Authorily, System & Program Bonds, NJ, Gas Fax - State         A+         Ad3         280.2         0.3%           Connecticut, State of         A+         Ad3         280.2         0.3%           CHE-Davis II, LL.C., Orchard Park Student Housing Project, CA (Yolo County), P3 Student Housing         NR         Boads         277.4         0.3%           Revenue, State Of         BBB         A         A         A33         222.4         0.3%           New Jersey, State Of         A         A.         A.         A3         258.1         0.3%           Compton USD, CA (Los Angeles County)         Public Higher Education - Gross Revenue         NR         A3         258.1         0.3%           Eastern Michigan University, MI (Lober County), Public Higher Education - Gross Revenue         NR         A3         258.1         0.3%           Pennsylvarios State System of Higher Education, PA. General Revenue         NR         A2         257.6         0.3%           Northern Illinois University, II. (Los Kota County)         A         A.         A. <td>Oakland USD, CA (Alameda County)</td> <td>Α-</td> <td>A1</td> <td>304.1</td> <td>0.3%</td>	Oakland USD, CA (Alameda County)	Α-	A1	304.1	0.3%	
New Jersey Transportation Trust Fund Authority, System & Program Bonds, NJ, Gos Tox - State   A4				301.2	0.3%	
Connecticut, State of   Add   Add	New Jersey Transportation Trust Fund Authority, System & Program Bonds, N.J. Gas Tax - State	BBB	A3			
CHF-Davis II, L.L.C Orchard Park Student Housing Project, CA (Yolo County), P3 Student Housing NR   Bod3   27.4   0.3% New Jersey, State Of   888   A3   27.4   0.3% New Jersey, State Of   A   A03   26.3   0.3% Eastern Michigan University, MI (Lapser County), Public Higher Education - Gross Revenue   NR   A3   258.1   0.3% Eastern Michigan University, MI (Lapser County), Public Higher Education - Gross Revenue   NR   A3   258.1   0.3%   258.1   0.3%   258.1   0.3%   258.1   0.3%   258.1   0.3%   258.1   0.3%   258.2   0.3						
New Jersey, State Of Septem Michigan University, MI (Lapeer County), Public Higher Education - Gross Revenue NR A3 263.0 0.3% Comption USD, CA (Los Angeles County), Public Higher Education - Gross Revenue NR A3 263.0 0.3% New Jersey Turnpike, NJ (State-Wide), Toll Roads AA- A2 257.6 0.3% New Jersey Turnpike, NJ (State-Wide), Toll Roads NR AA- A2 257.6 0.3% New Jersey County), Public Higher Education, PA, General Revenue NR AA- A2 257.6 0.3% Northern Illinois University, II. (De Kalb County) NR BBH BBH BBH BBH BBH BBH BBH BBH BBH BB						
Comption USD, CA (Los Angeles County)         A         A3         263.0         0.3%           Eastern Michigan University, MI (Lopeer County), Public Higher Education - Gross Revenue         NR         A3         258.1         0.3%           New Jersey Turnpike, NJ (State-Wicle), Toll Roads         AA-         A2         257.6         0.3%           Chicago, City of, IL (Cook County)         NR         A3         256.0         0.3%           Pensylvaria State System of Higher Education, PA, General Revenue         NR         A3         256.0         0.3%           Northern Illinois University, IL (De Kalto County)         NR         B82         254.2         0.3%           Yorkers, City Or, NY (West-hester County)         AA-         NR         248.1         0.3%           Chicago Park District, IL (Cook County)         AA-         NR         248.1         0.3%           Floreago, Francia Authority of NY and NJ         AA-         AA-         A3         242.8         0.3%           For Lyon County of NY (South County)         AA-         AA-         A3         242.1         0.3%           New Jersey Economic Development Authority, Motor Vehicle Surcharge)         BB         Baa         32         231.2         0.3%           New Jersey Economic Development Authority, X (Harris County), Water						
Eastern Michigan University, MI (Lapeer County), Public Higher Education - Gross Revenue   NR	New Jersey, State Of	BBB	A3	272.4	0.3%	
New Jersey Turnpike, NJ (State-Wide), Toll Roads	Compton USD, CA (Los Angeles County)	Α	Aa3	263.0	0.3%	
Chicago, City of, IL (Cook County)   SBB+   Ba1   256.2   0.3%   Pennsylvania State System of Higher Education, PA, General Revenue   NR   Ad3   256.0   0.3%   Northern Illinois University, IL (De Kalb County)   NR   Ba2   254.2   0.3%   Yonkers, City of, NY (Westchester County)   AA   AI   254.1   0.3%   Chicago Park District, IL (Cook County)   AA   AA   NR   248.1   0.3%   Chicago Park District, IL (Cook County)   AA   AA   NR   248.1   0.3%   AA-   AB   AB   AB   AB   AB   AB   A	Eastern Michigan University, MI (Lapeer County), Public Higher Education - Gross Revenue	NR	A3	258.1	0.3%	
Pennsyvania State System of Higher Education, PA, General Revenue	New Jersey Turnpike, NJ (State-Wide), Toll Roads	AA-	A2	257.6	0.3%	
Northern Illinois University, IL (De Kalb County)	Chicago, City of, IL (Cook County)	BBB+	Ba1	256.2	0.3%	
Yonkers, City of, NY (Westchester County)         A         A1         254.1         0.3%           Chicago Park District, IL (Cook County)         BBB+         Boos         244.1         0.3%           Handen, Town of, CT (New Haven County)         BBB+         Boos         244.9         0.3%           Shreveport, City of, LA (Caddo Parish), Water & Sewer         A-         A3         242.8         0.3%           Port Authority of NY and NJ         A+         A3         242.1         0.3%           Chicago Transil Authority, IL         AA-         A3         240.7         0.3%           Centinela Valley Union High School District, CA (Los Angeles County)         A+         NR         238.1         0.3%           New Jersey Economic Development Authority (Motor Vehicle Surcharge)         BB+         Boos         231.2         0.3%           Oxard SD, CA (Ventruc County)         A+         NR         224.4         0.3%           West Harris County Regional Water Authority, TX (Harris County), Water         AA-         A1         217.1         0.2%           Tampo-Hilbsorough County Expressway Authority         A+         A2         216.0         0.2%           Hoyward USD, CA (Alameda County)         A+         A2         214.9         0.2%           Songer US	Pennsylvania State System of Higher Education, PA, General Revenue	NR	Aa3	256.0	0.3%	
Chicago Park District, IL (Cook County)	Northern Illinois University, IL (De Kalb County)	NR	Ba2	254.2	0.3%	
Chicago Park District, IL (Cook County)         AA- BBB+ Baa3         244,1         0.3%           Hamden, Town of, CT (New Haven County)         BBB+ Baa3         244,9         0.3%           Shreveport, Cify of, LA (Caddo Parish), Water & Sewer         A- A3         242,8         0.3%           Port Authority of NY and NJ         A+ A3         242,1         0.3%           Chicago Transif Authority, IL         AA- A3         240,7         0.3%           Centinela Valley Union High School District, CA (Los Angeles County)         A+ NR         238,1         0.3%           New Jersey Economic Development Authority (Motor Vehicle Surcharge)         BB+ Baa3         231,2         0.3%           Nonard SD, CA (Ventura County)         A+ NR         224,4         0.3%           West Harris County Regional Water Authority, TX (Harris County), Water         AA- A1         1217,1         0.2%           Charped Airport, IL (Cook County) GARB         A         A2         216,0         0.2%           Tampa-Hillsborrough County Expressway Authority         A+ NR         214,6         0.2%           Springdale, City of, AR (Washington County), Sales Tax - Local         A+ NR         214,6         0.2%           Sanger USD, CA (Fresno County)         A+ NR         210,6         0.2%           CHF-Davis I, LL.C West	Yonkers, City of, NY (Westchester County)	Α	A1	254.1	0.3%	
Shreveport, Cify of, LA (Caddo Parish), Water & Sewer         A-         A3         242.8         0.3%           Port Authority of NY and NJ         A+         Ad3         242.1         0.3%           Chicago Transif Authority, IL         AA-         A3         240.7         0.3%           Centinela Valley Union High School District, CA (Los Angeles County)         A+         NR         238.1         0.3%           New Jersey Economic Development Authority (Motor Vehicle Surcharge)         BB+         Bag3         231.2         0.3%           Oxnard SD, CA (Ventura County)         A+         NR         224.4         0.3%           West Harris County Regional Water Authority, TX (Harris County), Water         A-         A1         1217.1         0.2%           O'Hare Airport, IL (Cook County) GARB         A         A2         216.0         0.2%           Tamport-Illisborough County Expressway Authority         A+         A2         214.9         0.2%           Springdale, City of, AR (Washington County), Sales Tax - Local         A+         NR         214.6         0.2%           Springdale, City of, AR (Washington County), Sales Tax - Local         A+         NR         204.7         0.2%           CHF-Davis I, LL.C West Village Student Housing Project, CA (Yolo County), Public Higher Education - NR		AA-	NR	248.1	0.3%	
Port Authority of NY and NJ	Hamden, Town of, CT (New Haven County)	BBB+	Baa3	244.9	0.3%	
Chicago Transit Authority, IL	Shreveport, City of, LA (Caddo Parish), Water & Sewer	A-	A3	242.8	0.3%	
Centinela Valley Union High School District, CA (Los Angeles County)	Port Authority of NY and NJ	A+	Aa3	242.1	0.3%	
Centinela Valley Union High School District, CA (Los Angeles County)	Chicago Transit Authority, IL	AA-	A3	240.7	0.3%	
New Jersey Economic Development Authority (Motor Vehicle Surcharge)   BB+ Bad3   231.2   0.3%   Oxnard SD, CA (Ventura County)   A+ NR   224.4   0.3%   NR   NR   224.4   0.3%   NR   NR   224.4   0.3%   NR   NR   NR   224.4   0.3%   NR   NR   NR   224.4   0.3%   NR   NR   NR   NR   216.0   0.2%   NR   NR   NR   216.0   0.2%   NR   NR   NR   216.0   0.2%   NR   NR   NR   NR   216.0   0.2%   NR   NR   NR   NR   NR   NR   NR   N						
Name		BB+	Baa3	231.2		
West Harris County Regional Water Authority, TX (Harris County), Water         AA-         A1         217.1         0.2%           O'Hare Airport, IL (Cook County) GARB         A         A2         216.0         0.2%           Tampa-Hillsborough County Expressway Authority         A+         A2         214.9         0.2%           Tampa-Hillsborough County Expressway Authority         A+         NR         214.6         0.2%           Springdale, City of, AR (Washington County), Sales Tax - Local         A+         NR         210.8         0.2%           Sanger USD, CA (Fresno County)         A+         NR         204.7         0.2%           CHF-Davis I, L.L.C West Village Student Housing Project, CA (Yolo County), Public Higher Education - Auxilliary         NR         Baa3         202.6         0.2%           New Brunswick, City of, NJ (Middlesex County)         A+         A2         201.7         0.2%           Messachusetts, Commonwealth of         AA         AA         A2         200.5         0.2%           Kentucky, Commonwealth of         AA         AA         A2         200.5         0.2%           Kentucky, Commonwealth of         AA         A2         200.5         0.2%           Kentucky, Commonwealth of         AA         A4         A2         199.4<	· · · · · · · · · · · · · · · · · · ·					
O'Hare Airport, IL (Cook County) GARB       A       A2       216.0       0.2%         Tampa-Hillsborough County Expressway Authority       A+       A2       214.9       0.2%         Haryward USD, CA (Alameda County)       A+       NR       214.6       0.2%         Springdale, City of, AR (Washington County), Sales Tax - Local       A+       NR       210.8       0.2%         Sanger USD, CA (Fresno County)       A+       NR       204.7       0.2%         CHF-Davis I, L.L.C West Village Student Housing Project, CA (Yolo County), Public Higher Education - Auxiliary       NR       Baa3       202.6       0.2%         New Brunswick, City of, NJ (Middlesex County)       A+       A2       201.7       0.2%         Messachusetts, Commonwealth of       AA       Aa       Aa1       200.6       0.2%         Kentucky, Commonwealth of       A-       A2       200.5       0.2%         Kentucky, Commonwealth of       A-       A2       199.4       0.2%         Louisiana, State o						
Tampa-Hillsborough County Expressway Authority         A+         A2         214.9         0.2%           Hayward USD, CA (Alameda County)         A+         NR         214.6         0.2%           Springdale, City of, AR (Washington County), Sales Tax - Local         A+         NR         210.8         0.2%           Sanger USD, CA (Fresno County)         A+         NR         204.7         0.2%           CHF-Davis I, L.L.C West Village Student Housing Project, CA (Yolo County), Public Higher Education - Auxiliary         NR         Baa3         202.6         0.2%           New Brunswick, City of, NJ (Middlesex County)         A+         A2         201.7         0.2%           Massachusetts, Commonwealth of         AA         Aa1         200.6         0.2%           Kentucky, Commonwealth of         A-         A2         200.5         0.2%           Monroe County, NY (Monroe County)         AA-         A2         199.4         0.2%           San Leandro Unified School District, CA (Alameda County)         A+         A1         198.6         0.2%           Louisiana, State of         A+         A2         199.4         0.2%           Los Angeles USD, CA (Los Angeles County)         NR         Aa3         194.3         0.2%           CHF-Irvine, L.L.C - Eas						
Hayward USD, CA (Alameda County)   A+ NR   214.6   0.2%   Springdale, City of, AR (Washington County), Sales Tax - Local   A+ NR   210.8   0.2%   Sanger USD, CA (Fresno County)   A+ NR   204.7   0.2%   CHF-Davis I, L.L.C West Village Student Housing Project, CA (Yolo County), Public Higher Education   NR   Baa3   202.6   0.2%   Auxilliary   New Brunswick, City of, NJ (Middlesex County)   A+ A2   201.7   0.2%   Axisachusetts, Commonwealth of   AA   Aa1   200.6   0.2%   Axisachusetts, Commonwealth of   A- A2   200.5   0.2%   Axisachusetts, Commonwealth of   A- A2   200.5   0.2%   Axisachusetts, Commonwealth of   A- A2   199.4   0.2%   Axisachusetts, Commonwealth of   AA   AA1   198.6   0.2%   Axisachusetts, Commonwealth of   A- A2   199.4   0.2%   Axisachusetts, CA (Alameda County)   A- A2   198.4   0.2%   Axisachusetts, CA (Los Angeles USD, CA (Los Angeles County)   Axisachusetts, CA (Corange County), P3 Student Housing Revenue   NR   Baa1   191.3   0.2%   CHF-Irvine, L.L.C East Campus Apartments, CA (Orange County), P3 Student Housing Revenue   NR   Baa1   191.3   0.2%   CHF-Irvine, L.L.C East Campus Apartments, CA (Corange County), P3 Student Housing Revenue   NR   Baa1   191.3   0.2%   CHF-Irvine, Exposition Authority, IL (Cook County)   Axisachusetts, Axisach						
Springdale, City of, AR (Washington County), Sales Tax - Local         A+         NR         210.8         0.2%           Sanger USD, CA (Fresno County)         A+         NR         204.7         0.2%           CHF-Davis I, L.L.C West Village Student Housing Project, CA (Yolo County), Public Higher Education - Auxilliary         NR         Baa3         202.6         0.2%           New Brunswick, City of, NJ (Middlesex County)         A+         A2         201.7         0.2%           Messachusetts, Commonwealth of         AA         Aa1         200.6         0.2%           Kentucky, Commonwealth of         A-         A2         200.5         0.2%           Monroe County, NY (Monroe County)         AA-         A2         199.4         0.2%           San Leandro Unified School District, CA (Alameda County)         A+         A1         198.6         0.2%           Los Angeles USD, CA (Los Angeles County)         NR         A3         194.3         0.2%           CHF-Irvine, L.L.C - East Campus Apartments, CA (Orange County), P3 Student Housing Revenue         NR         Baa1         191.3         0.2%           Lackawanna, County of, PA (Lackawanna County)         A-         NR         Baa1         187.4         0.2%           Metropolitan Pier & Exposition Authority, IL (Cook County)         BBB+ <td></td> <td></td> <td></td> <td></td> <td></td>						
Sanger USD, CA (Fresno County)         A+         NR         204.7         0.2%           CHF-Davis I, LL.C West Village Student Housing Project, CA (Yolo County), Public Higher Education - Auxilliary         NR         Baa3         202.6         0.2%           New Brunswick, City of, NJ (Middlesex County)         A+         A2         201.7         0.2%           New Brunswick, City of, NJ (Middlesex County)         AA         Aa1         200.6         0.2%           Kentucky, Commonwealth of         AA         Aa1         200.6         0.2%           Kentucky, Commonwealth of         A-         A2         200.5         0.2%           Monroe County, NY (Monroe County)         AA-         A2         199.4         0.2%           San Leandro Unified School District, CA (Alameda County)         A+         A1         198.6         0.2%           Los Angeles USD, CA (Los Angeles County)         NR         Aa2         199.4         0.2%           Los Angeles USD, CA (Los Angeles County)         NR         Aa3         194.3         0.2%           CHFI-Irvie, L.L.C - East Campus Apartments, CA (Orange County), P3 Student Housing Revenue         NR         Baa1         191.3         0.2%           Lackawanna, County of, PA (Lackawanna County)         A-         NR         190.0         0.2%	•					
CHF-Davis I, L.L.C West Village Student Housing Project, CA (Yolo County), Public Higher Education - Auxiliary         NR         Baa3         202.6         0.2%           New Brunswick, City of, NJ (Middlesex County)         A+         A2         201.7         0.2%           Massachusetts, Commonwealth of         AA         Aa1         200.6         0.2%           Kentucky, Commonwealth of         A-         A2         200.5         0.2%           Monroe County, NY (Monroe County)         AA-         A2         199.4         0.2%           San Leandro Unified School District, CA (Alameda County)         A+         A1         198.6         0.2%           Los Angeles USD, CA (Los Angeles County)         NR         Aa3         194.3         0.2%           CHF-Irvine, L.L.C - East Campus Apartments, CA (Orange County), P3 Student Housing Revenue         NR         Baa1         191.3         0.2%           Lackawanna, County of, PA (Lackawanna County)         A-         NR         190.0         0.2%           Metropolitan Pier & Exposition Authority, IL (Cook County)         BBB+         Baa1         187.4         0.2%           Northern Arizona University, AZ         A+         A1         184.3         0.2%						
New Brunswick, City of, NJ (Middlesex County)         A+         A2         201.7         0.2%           Massachusetts, Commonwealth of         AA         Aa1         200.6         0.2%           Kentucky, Commonwealth of         A-         A2         200.5         0.2%           Monroe County, NY (Monroe County)         AA-         A2         199.4         0.2%           San Leandro Unified School District, CA (Alameda County)         A+         A1         198.6         0.2%           Louisiana, State of         A+         A2         198.4         0.2%           Los Angeles USD, CA (Los Angeles County)         NR         Aa3         194.3         0.2%           CHF-Irvine, L.L.C - East Campus Apartments, CA (Orange County), P3 Student Housing Revenue         NR         Baa1         191.3         0.2%           Lackawanna, County of, PA (Lackawanna County)         A-         NR         190.0         0.2%           Metropolitan Pier & Exposition Authority, IL (Cook County)         BBB+         Baa1         187.4         0.2%           Northern Arizona University, AZ         A+         A1         184.3         0.2%	CHF-Davis I, L.L.C West Village Student Housing Project, CA (Yolo County), Public Higher Education -					
Massachusetts, Commonwealth of Kentucky, Commonwealth of Kentucky, Commonwealth of Kentucky, Commonwealth of A- A2 200.5       0.2% 20		A+	A2	201.7	0.2%	
Kentlucky, Commonwealth of Monroe County, NY (Monroe County)       A- A2       200.5       0.2%         Monroe County, NY (Monroe County)       AA- A2       199.4       0.2%         San Leandro Unified School District, CA (Alameda County)       A+ A1       198.6       0.2%         Louisiana, State of Lous Angeles USD, CA (Los Angeles County)       NR       A3       194.3       0.2%         Los Angeles USD, CA (Los Angeles County)       NR       Baa1       191.3       0.2%         CHF-Irvine, L.L.C - East Campus Apartments, CA (Orange County), P3 Student Housing Revenue       NR       Baa1       191.3       0.2%         Lackawanna, County of, PA (Lackawanna County)       A- NR       190.0       0.2%         Metropolitan Pier & Exposition Authority, IL (Cook County)       BBB+ Baa1       187.4       0.2%         Northern Arizona University, AZ       A+ A1       184.3       0.2%						
Monroe County, NY (Monroe County)         AA-         A2         199.4         0.2%           San Leandro Unified School District, CA (Alameda County)         A+         A1         198.6         0.2%           Louisiana, State of         A+         A2         198.4         0.2%           Los Angeles USD, CA (Los Angeles County)         NR         Aa3         194.3         0.2%           CHF-Irvine, L.L.C - East Campus Apartments, CA (Orange County), P3 Student Housing Revenue         NR         Baa1         191.3         0.2%           Lackawanna, County of, PA (Lackawanna County)         A-         NR         190.0         0.2%           Metropolitan Pier & Exposition Authority, IL (Cook County)         BBB+         Baa1         184.3         0.2%           Northern Arizona University, AZ         A+         A1         184.3         0.2%						
San Leandro Unified School District, CA (Alameda County)         A+         A1         198.6         0.2%           Louisiana, State of         A+         A2         198.4         0.2%           Los Angeles USD, CA (Los Angeles County)         NR         Aa3         194.3         0.2%           CHF-Irvine, L.L.C - East Campus Apartments, CA (Orange County), P3 Student Housing Revenue         NR         Baa1         191.3         0.2%           Lackawanna, County of, PA (Lackawanna County)         A-         NR         190.0         0.2%           Metropolitan Pier & Exposition Authority, IL (Cook County)         BBB+         Baa1         187.4         0.2%           Northern Arizona University, AZ         A+         A1         184.3         0.2%	•					
Louisiana, State of         A+         A2         198.4         0.2%           Los Angeles USD, CA (Los Angeles County)         NR         Aa3         194.3         0.2%           CHF-Irvine, L.L.C - East Campus Apartments, CA (Orange County), P3 Student Housing Revenue         NR         Baa1         191.3         0.2%           Lackawanna, County of, PA (Lackawanna County)         A-         NR         190.0         0.2%           Metropolitan Pier & Exposition Authority, IL (Cook County)         BBB+         Baa1         187.4         0.2%           Northern Arizona University, AZ         A+         A1         184.3         0.2%						
Los Angeles USD, CA (Los Angeles County)         NR         Aa3         194.3         0.2%           CHF-Irvine, L.L.C - East Campus Apartments, CA (Orange County), P3 Student Housing Revenue         NR         Baa1         191.3         0.2%           Lackawanna, County of, PA (Lackawanna County)         A-         NR         190.0         0.2%           Metropolitran Pier & Exposition Authority, IL (Cook County)         BBB+         Baa1         187.4         0.2%           Northern Arizona University, AZ         A+         A1         184.3         0.2%	• • • • • • • • • • • • • • • • • • • •					
CHF-Irvine, L.L.C - East Campus Apartments, CA (Orange County), P3 Student Housing Revenue         NR         Baa1         191.3         0.2%           Lackawanna, County of, PA (Lackawanna County)         A-         NR         190.0         0.2%           Metropolitan Pier & Exposition Authority, IL (Cook County)         BBB+         Baa1         187.4         0.2%           Northern Arizona University, AZ         A+         A1         184.3         0.2%						
Lackawanna, County of, PA (Lackawanna County)         A-         NR         190.0         0.2%           Metropolitan Pier & Exposition Authority, IL (Cook County)         BBB+         Baa1         187.4         0.2%           Northern Arizona University, AZ         A+         A1         184.3         0.2%						
Metropolitan Pier & Exposition Authority, IL (Cook County)  Northern Arizona University, AZ  BBB+ Baa1 187.4 0.2% A+ A1 184.3 0.2%	· · · · · · · · · · · · · · · · · · ·					
Northern Arizona University, AZ  A+ A1 184.3 0.2%						
	Total - Top 50 U.S. Public Finance Exposures	AT	ΑI	\$ 12,806.9	14.3%	

Represents the rating assigned by S&P Global Ratings, a division of Standard & Poor's Financial Services LLC ("S&P") on the underlying obligation, excluding BAM's credit enhancement. (1)

Represents the rating assigned by Moody's Investor Service, Inc. ("Moody's") on the underlying obligation, excluding BAM's credit enhancement. For single risks with multiple obligations, the rating shown represents a weighted average of the ratings on the underlying obligations, excluding BAM's credit enhancement.

**Quarterly Operating Supplement** March 31, 2022

### Build America Mutual Assurance Company Fixed Income Investment Portfolio

(in millions)

### As of March 31, 2022

Investment Category	Fair Value		Amortized Cost		Book Yield (1)	
Long-term Investments						
Municipal Obligations	\$	272.3	\$	272.2	2.81%	
U.S. Agency Obligations - MBS		93.1		98.1	2.34%	
U.S. Government Obligations		36.8		37.2	0.28%	
Corporate Obligations		19.9		19.8	2.66%	
Asset-backed Securities		21.1		21.5	1.99%	
Subtotal Long-term Investments	\$	443.2	\$	448.8	2.45%	
Short-term Investments and Cash Equivalents		3.3		3.3	0.29%	
Total	\$	446.5	\$	452.1	2.44%	
Common Stock	\$	0.1	\$	0.1		
Cash		10.2	•	10.2		
Investment Income Due and Accrued		2.9		2.9		
Total Cash and Investments	\$	459.7	\$	465.3		

### Rating Distribution of Fixed Income Investment Portfolio

### As of March 31, 2022

Rating (2)	Fair Value	As a % of Investment Portfolio				
U.S. Government Obligations	\$ 36.8	8.2%				
U.S. Agency Obligations - MBS	93.1	20.9%				
Cash Equivalents	3.3	0.7%				
AAA	44.9	10.1%				
AA	197.9	44.3%				
A	62.8	14.1%				
BBB	7.7	1.7%				
Below Investment Grade	-	-				
Not Rated	-	-				
Total	\$ 446.5	100.0%				
Weighted Average Rating		AA				
Duration		4.09 vears				

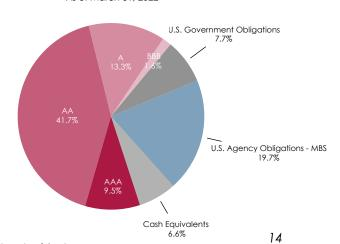
### Fixed Income Investment Portfolio (3)

As of March 31, 2022

# U.S. Agency Obligations - MBS 20.9% Asset-backed Securities Municipal Obligations 61.0% 4.7% U.S. Government Obligations 8.2% Cash Equivalents 0.7%

### Ratings Distribution of Fixed Income Investment Portfolio (2)

As of March 31, 2022



- Represents the yield to worst of invested assets at March 31, 2022. Ratings are based on the lower of S&P's or Moody's rating. Rating distribution is calculated based on fair value.

Based on fair value.

**Quarterly Operating Supplement** March 31, 2022

### HG Re Ltd. Fixed Income Investment Portfolio

(in millions)

### As of March 31, 2022

Investment Category	Fair	Fair Value		Amortized Cost (1)	
Long-term Investments					
Corporate Obligations	\$	259.7	\$	270.9	
U.S. Agency Obligations - MBS		129.2		136.1	
U.S. Government Obligations		44.0		46.7	
Subtotal Long-term Investments	\$	432.9	\$	453.7	
Cash Equivalents, net of payable for securities purchased		33.0		33.0	
Total Fixed Income Investment Portfolio	\$	465.9	\$	486.7	

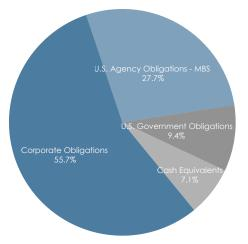
### Rating Distribution of Fixed Income Investment Portfolio

### As of March 31, 2022

Rating (2)	Fa	Fair Value				
U.S. Government Obligations	\$	44.0	9.4%			
U.S. Agency Obligations		129.2	27.7%			
Cash Equivalents, net of payable for securities purchased		33.0	7.1%			
AAA		10.9	2.3%			
AA		39.5	8.5%			
A		209.3	44.9%			
BBB		-	-			
Below Investment Grade		-	-			
Not Rated		-	-			
Total	\$	465.9	100.0%			
Weighted Average Rating			AA-			
Duration			3.90 years			

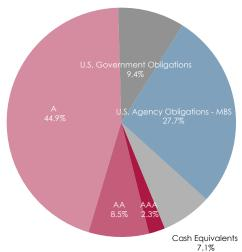
### Fixed Income Investment Portfolio (3)

As of March 31, 2022



### Ratings Distribution of Fixed Income Investment Portfolio (2)

As of March 31, 2022



- Amortized cost Includes the accrued investment income. Ratings are based on the lower of Standard & Poor's or Moody's rating. Rating distribution is calculated based on fair value.

Quarterly Operating Supplement March 31, 2022

### Glossary

**Adjusted Statutory Operating Income** – Statutory net income (loss) less Surplus Note Interest Expense, plus Member Surplus Contributions collected during the period

**Contingency Reserve** – a mandatory liability, required by New York State Insurance Law and the insurance laws of the other states in which Build America is licensed, established to protect policyholders against the effect of adverse economic developments or cycles or other unforeseen circumstances

**Fidus Re Ltd. Collateral Trusts -** trusts established by Fidus for the sole benefit of Build America to fund Fidus' obligations to the Company

**Gross Par Outstanding** – amount of remaining future contractual bond principal insured by Build America, net of reductions for legal and economic defeasances of the underlying insured obligations by the issuers

**Gross Par Written** – the principal amount of obligations insured during the period, excluding the effect of the first loss reinsurance treaty with HG Re

**Gross Risk Premiums Written** – a fee charged by Build America to insure the contractual principal and interest of a bond

**Gross Total Debt Service Outstanding** – amount of remaining future contractual bond principal and interest insured by Build America, net of reductions for legal and economic defeasances of the underlying insured obligations by the issuers

**HG Re Ltd. Collateral Trusts** – trusts established by HG Re for the sole benefit of Build America to fund HG Re's first loss and excess of loss reinsurance claim obligations to the Company

**Member Surplus Contribution** – a fee charged by Build America for the bond issuer to become a member of the Company

**Statutory Comprehensive Income** – Statutory net income plus Member Surplus Contributions collected during the period

